

TYPE:	MODEL:

PRODUCT FEATURES



Wattage	9 W Max.
Voltage	9 – 15 VAC
Lumens	295 or 389 Lumens
Lamp Туре	MR-16 LED
Housing	Injection-Molded Polymer
Dimensions	5" DIA x 61/4" D

ORDERING INFORMATION

EXAMPLE: GW-5275-BSN-4.5-W-36-CFR

CATEGORY MODEL FINISH LED ACCESSORIES

5275

CATEGORY MODEL		FINISH		LED		ACCESSORIES		
GW	In-Grade	5275	BSN	Natural Brass	4.5-W-15	4.5 Watts Warm 15° Narrow Spot	CFR	Crowned Frosted Lens
СМ	In-Grade Conduit Mount		вѕо	Olde Brass	4.5-W-25	4.5 Watts Warm 25° Spot	CBL	Crowned Cool Blue Lens
			ss	Stainless Steel	4.5-W-36	4.5 Watts Warm 36° Flood	SL	Flat Spread Lens
					4.5-W-60	4.5 Watts Warm 60° Wide Flood	DBL	Flat Dark Blue Lens
					5.5-W-15	5.5 Watts Warm 15° Narrow Spot	GL	Flat Dark Green Lens
					5.5-W-25	5.5 Watts Warm 25° Spot	RL	Flat Red Lens
					5.5-W-36	5.5 Watts Warm 36° Flood	YL	Flat Amber Lens
					5.5-W-60	5.5 Watts Warm 60° Wide Flood	HL	Honeycomb louver
					NL	No Lamp		
							ORDERING NOTES	



SPECIFICATIONS

HOUSING CONSTRUCTION:

Injection-molded glass-reinforced polymer.

LENS COVER CONSTRUCTION:

Machined Brass or 304 Stainless Steel.

FINISH

Natural Brass, Olde Brass or Natural Stainless Steel lens cover. Housing available in black only.

LENS:

Clear, tempered glass lens. Optical effect lenses are available.

OPTICS/AIMING:

Adjustable lamp bracket provides up to $\pm 25^{\circ}$ of tilt as well as 360° rotation of housing for precise beam control. Lamp bracket can be locked into place to prevent disrupting lamp position when relamping.

MOUNTING:

In-grade. Mounting accessories not required. Conduit mount fixtures have two %" NPT inlets on bottom. Optional concrete mounting kit available.

FASTENERS:

All fasteners are stainless steel.

WIRING

Prewired with a 36" pigtail of 18-2 direct-burial cable and underground connectors.

CERTIFICATIONS:

UL Certified for wet locations (USA & Canada) | (UL 1838)

LED:

MR-16 LED Lamp. 295 or 389 Lumens. 4.5 or 5.5 Watts.

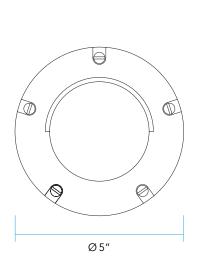
ELECTRICAL:

Input voltage range 9 - 15 VAC. Low voltage transformer required to operate (sold separately).

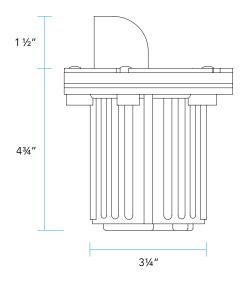
LIGHT DISTRIBUTION:

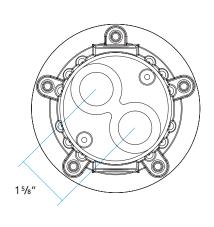
Very Narrow Spot **15** (15°) Narrow Spot **25** (25°) Medium Flood **36** (36°) Wide Flood **60** (60°)

DIMENSIONS



Тор





Bottom
[conduit mount (**CM**) option shown]



www.VistaPro.com \cdot email@vistapro.com \cdot Fax: (888) 670-VISTA (8478)

Side