

TYPE:	MODEL:
PROJECT:	

PRODUCT FEATURES

Wattage	4.5 W or 5.5 W
Voltage	9 – 15 VAC
Lumens	295 or 389 Lumens
Lamp Туре	MR-16 LED
Housing	Injection-Molded Polymer
Dimensions	5" DIA x 6¼" D



EXAMPLE: **GW-5271-B-4.5-W-36-CFR**

ORDERING INFORMATION

CATEGORY MODEL FINISH LED ACCESSORIES
5271

CATEGORY MODEL		FINISH				
GW In-Grade 5271		B Black	BR	Architectural Brick	G	Verde
CM In-Grade Conduit Mount		Z Architectural Bronze	LZ	Light Bronze	Р	Pewter
		DZ Dark Bronze	SB	Special Bronze	М	Mocha
		GT Granite	GG	Glossy Gray	OF	Olde Finish
		W White	R	Rust		
			HG	Hunter Green		
			WB	Weathered Bronze		
			WI	Weathered Iron		
			GM	Graphite Metallic		
LED	ACCESS	SORIES		ORDERING NOTE	S	
4.5-W-15 4.5 Watts Warm 15° Narrow Spot	CFR Cro	owned Frosted Lens				
4.5-W-25 4.5 Watts Warm 25° Spot	CBL Cro	owned Cool Blue Lens				
4.5-W-36 4.5 Watts Warm 36° Flood	SL Fla	at Spread Lens				
4.5-W-60 4.5 Watts Warm 60° Wide Flood	DBL Fla	t Dark Blue Lens				
5.5-W-15 5.5 Watts Warm 15° Narrow Spot	GL Fla	t Dark Green Lens				
5.5-W-25 5.5 Watts Warm 25° Spot	RL Fla	at Red Lens				
5.5-W-36 5.5 Watts Warm 36° Flood	YL Fla	at Amber Lens				
5.5-W-60 5.5 Watts Warm 60° Wide Flood	HL Ho	neycomb louver				
NL No Lamp						



SPECIFICATIONS

HOUSING CONSTRUCTION:

Injection-molded glass-reinforced polymer.

LENS COVER CONSTRUCTION:

Injection-molded glass-reinforced polymer.

FINISH

Powder coat finish available in Black, Architectural Bronze, Dark Bronze, Granite, White, Architectural Brick, Light Bronze, Special Bronze, Glossy Gray, Rust, Hunter Green, Weathered Bronze, Weathered Iron, Graphite Metallic, Verde, Pewter, Mocha and Olde Finish.

LENS:

Clear, tempered glass lens.

Optical effect lenses are available.

OPTICS/AIMING:

Adjustable lamp bracket provides up to $\pm 25^{\circ}$ of tilt as well as 360° rotation of housing for precise beam control. Lamp bracket can be locked into place to prevent disrupting lamp position when relamping.

LED: MR-16 LED Lamp. 295 or 389 Lumens.

4.5 or 5.5 Watts. **ELECTRICAL:**

Input voltage range 9 - 15 VAC.

Low voltage transformer required to operate (sold separately).

MOUNTING:

In-grade. Mounting accessories not required. Conduit mount fixtures have two %'' NPT inlets on bottom. Optional concrete mounting kit available.

FASTENERS:

All fasteners are stainless steel.

WIRING:

Prewired with a 36" pigtail of 18-2 direct-burial cable and underground connectors.

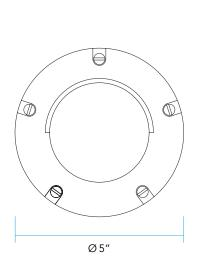
CERTIFICATIONS | STANDARDS | COMPLIANCE:

- UL Certified for wet locations (USA & Canada) | (UL 1838)
- Buy American Act (BAA)
- Build America, Buy America Act (BABA)

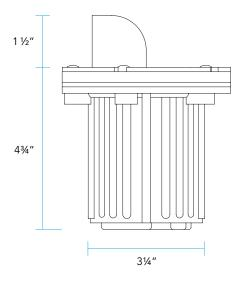
LIGHT DISTRIBUTION:

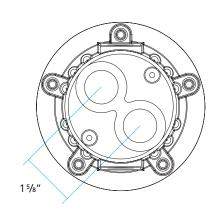
Very Narrow Spot **15** (15°) Narrow Spot **25** (25°) Medium Flood **36** (36°) Wide Flood **60** (60°)

DIMENSIONS



Тор





Bottom

[conduit mount (${\bf CM}$) option shown]



Side