TYPE:	MODEL:
PROJECT:	

вава

.....

BAA

# **PRODUCT FEATURES**

Wattage     17 W [WHITE]     10.5 W [AMBER]       Voltage     120 – 277 VAC       Lumens     740 Delivered Lumens [WHITE]     229 Delivered Lumens [AMBER]       Distribution     Forward Throw with ± 15° of Adjustment       CCT     2700K, 3000K, 3500K, 4000K [WHITE]     595nM [AMBER]       CRI     80 CRI min. [WHITE]       Dimming     0-10V or Phase Cut (TRIAC/ELV-120V-C only) available       Driver     Constant currer Class 2 Output       Dimensions     13" W × 4" H × 45%" D				
Lumens   740 Delivered Lumens [WHITE]   229 Delivered Lumens [AMBER]     Distribution   Forward Throw with ± 15° of Adjustment     CCT   2700K, 3000K, 3500K, 4000K [WHITE]   595nM [AMBER]     CRI   80 CRI min. [WHITE]     Dimming   0-10V or Phase Cut (TRIAC/ELV-120VAC only) available     Driver   Constant current Class 2 Output	Wattage		17 W [WHITE]	10.5 W [AMBER]
Distribution   Forward Throw with ± 15° of Adjustment     CCT   2700K, 3000K, 3500K, 4000K [WHITE]   595nM [AMBER]     CRI   80 CRI min. [WHITE]     Dimming   0-10V or Phase Cut (TRIAC/ELV-120VAC only) available     Driver   Constant current Class 2 Output	Voltage			120 – 277 VAC
CCT 2700K, 3000K, 3500K, 4000K [WHITE] 595nM [AMBER]   CRI 80 CRI min. [WHITE]   Dimming 0-10V or Phase Cut (TRIAC/ELV-120VAC only) available   Driver Constant current Class 2 Output	Lumens	740 Delivered Lumens [WHITE] 229 Delivered Lumens [AMBE		
CRI 80 CRI min. [WHITE]   Dimming 0-10V or Phase Cut (TRIAC/ELV-120VAC only) available   Driver Constant current Class 2 Output	Distribution	Forward Throw with ± 15° of Adjustment		
Dimming 0-10V or Phase Cut (TRIAC/ELV-120VAC only) available   Driver Constant current Class 2 Output	ССТ	2700K, 3000K, 3500K, 4000K [WHITE] 595nM [AMBER]		
Driver Constant current Class 2 Output	CRI		8	O CRI min. [WHITE]
	Dimming	0-10V or Phase Cut (TRIAC/ELV-120VAC only) available		
Dimensions 13" W x 4" H x 4%" D	Driver		Constant curre	nt Class 2 Output
	Dimensions		13″ W	x 4" H x 4%" D



EXAMPLE: 1505-GB-B-27-MV-PCT-CP-ER-1505-1

# **ORDERING INFORMATION**

MODEL	DOOR COVER	FINISH	COLOR TEMP	VOLTAGE	DIMMING	HOUSING	MOUNTING	ACCESSORIES
1505	GB	В		MV		СР		

MODEL	DOOR COVER	FINISH	COLOR TEMP	VOLTAGE
1505	GB Glass Border	B Black	<b>27</b> 2700°K	MV Multi Volt
			<b>30</b> 3000°K	
			<b>35</b> 3500°K	
			<b>40</b> 4000°K	
			<b>AMB</b> 595 nm	
DIMMING	HOUSING	MOUNTING	ACCESSORIES	ORDERING NOTES
ND Non Dimming	CP Composite	FT Flush Tray *	ER-1505-1 (1 Extension Ring)	* Flush tray optional.
<b>010</b> 0-10V			ER-1505-2 (2 Extension Rings)	No code required for standard mounting.
PCT Phase Cut			ER-1505-3 (3 Extension Rings)	
(TRIAC/ELV-120VAC only)			DF1 Diffuser Film	



www.VistaPro.com · email@vistapro.com · Fax: (888) 670-VISTA (8478) 1625 Surveyor Avenue · Simi Valley, CA 93063 · (805) 527-0987 · (800) 766-VISTA (8478)



# SPECIFICATIONS

#### HOUSING:

Injection-molded fiber-reinforced polymer Rough-in box with threaded brass inserts. UV stable.

### DOOR COVER / LENS:

Tempered, shock and heat-resistant soda-lime glass.

#### FINISH:

Glass Border available in Black.

#### **REFLECTOR:**

Extruded aluminum, satin etched. Adjustable ±15° from preset 0° position.

### MOUNTING:

Rough-in box designed for installation in concrete, brick/block, wood frame construction (non-IC) and insulated walls (IC).

### FASTENERS/INSERTS:

All fasteners are stainless steel.

#### LED:

Integrated LED module.

- White: 740 Lumens delivered | 17 Watts
- Amber: 229 Lumens delivered | 10.5 Watts

## COLOR TEMPERATURE:

• White: 2700K, 3000K, 3500K or 4000K CCT • Amber: 595 nM

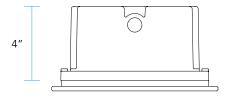
# COLOR RENDERING:

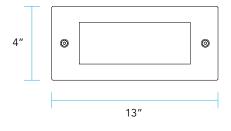
80 CRI minimum [WHITE]

### **BUG RATING:**

- White: B0-U3-G1
- Amber: B0 U2 G1

# DIMENSIONS





## CERTIFICATIONS | STANDARDS | COMPLIANCE:

- UL Certified for wet locations (USA & Canada) | (UL 1598)
- Ingress Protection Rating: IP66
- Buy American Act (**BAA**)
- Build America, Buy America Act (BABA)

#### **OPTICS/AIMING:**

No-glare optics. Hot-aiming adjustable performance optic assembly. 30° of adjustment for precise beam control.

# DRIVER:

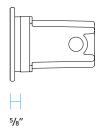
Integral cUL listed Class 2 LED driver, either non-dimmable ND or dimmable. Dimming: 0-10V and Phase Cut (TRIAC/ELV-120VAC only) options available.

#### ELECTRICAL:

Universal voltage input (120- 277VAC) Suitable for through branch wiring. Four  $1\!\!/ 2''$  NPT conduit entry hubs with knockout membrane standard.

#### IMPORTANT NOTE:

Door cover will sit proud of front face of Rough-in box (typically finished surface) by 5%''. For a flush Door Cover appearance, the Flush Tray (FT) MOUNTING must be used.





PROFESSIONAL

OUTDOOR LIGHTING

www.VistaPro.com · email@vistapro.com · Fax: (888) 670-VISTA (8478) 1625 Surveyor Avenue · Simi Valley, CA 93063 · (805) 527-0987 · (800) 766-VISTA (8478)

Vista Professional Outdoor Lighting reserves the right to modify the design and/or construction of the fixture shown without further notification.