TYPE:	MODEL:
PROJECT:	

BAA

вава

.....



Wattage		11 W [WHITE]	8 W [AMBER]	
Voltage			120 – 277 VAC	
Lumens	474 Delivered Lumens [WHITE] 147 Delivered Lumens [AMBE			
Distribution	Forward Throw with ± 15° of Adjustment			
ССТ	2700K, 3000K, 3500K, 4000K [WHITE] 595nM [AM			
CRI	во CRI min. [wнite]			
Dimming	0-10V or Phase Cut (TRIAC/ELV-120VAC only) available			
Driver	Constant current Class 2 Output			
Dimensions		9" W	x 4″H x 4%″D	



EXAMPLE: 1503-GB-B-27-MV-PCT-CP-ER-1503-1

ORDERING INFORMATION

MODEL	DOOR COVER	FINISH	COLOR TEMP	VOLTAGE	DIMMING	HOUSING	MOUNTING	ACCESSORIES
1503	GB	В		MV		СР		

MODEL	DOOR COVER	FINISH	COLOR TEMP	VOLTAGE	
1503	GB Glass Border	B Black	27 2700°K 30 3000°K 35 3500°K 40 4000°K AMB 595 nm	MV Multi Volt	
DIMMING	HOUSING	MOUNTING	ACCESSORIES	ORDERING NOTES	
ND Non Dimming 010 0-10V PCT Phase Cut (TRIAC/ELV-120VAC only)	CP Composite	FT Flush Tray * FLUSH TRAY OPTIONAL No code required for standard mounting.	ER-1503-1(1 Extension Ring)ER-1503-2(2 Extension Rings)ER-1503-3(3 Extension Rings)DF1Diffuser Film	 * Flush tray optional. No code required for standard mounting. Standard Mounting: Door cover will sit proud of front face of Rough-in box (typically finished surface) by 5%". 	



www.VistaPro.com · email@vistapro.com · Fax: (888) 670-VISTA (8478) 1625 Surveyor Avenue · Simi Valley, CA 93063 · (805) 527-0987 · (800) 766-VISTA (8478)



SPECIFICATIONS

HOUSING:

Injection-molded fiber-reinforced polymer Rough-in box with threaded brass inserts. UV stable.

DOOR COVER / LENS:

Tempered, shock and heat-resistant soda-lime glass. Door cover will sit proud of front face of Rough-in box (typically finished surface) by $\frac{5}{8}$ ". For a flush door cover appearance, the Flush Tray (FT) mounting must be used.

Glass Border available in Black.

REFLECTOR:

Extruded aluminum, satin etched. Adjustable ±15° from preset 0° position.

MOUNTING:

Rough-in box designed for installation in concrete, brick/block, wood frame construction (non-IC) and insulated walls (IC).

I FD:

Integrated LED module.

- White: 474 Lumens delivered | 11 Watts
- Amber: 147 Lumens delivered | 8 Watts

COLOR TEMPERATURE:

• White: 2700K, 3000K, 3500K or 4000K CCT • Amber: 595 nM

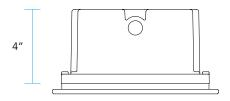
COLOR RENDERING:

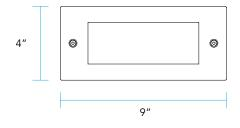
80 CRI minimum [WHITE]

BUG RATING:

B0-U2-G1

DIMENSIONS





FASTENERS/INSERTS:

All fasteners are stainless steel.

CERTIFICATIONS | STANDARDS | COMPLIANCE:

- UL Certified for wet locations (USA & Canada) | (UL 1598)
- Ingress Protection Rating: IP66
- Buy American Act (BAA)
- Build America, Buy America Act (BABA)

OPTICS/AIMING:

No-glare optics. Hot-aiming adjustable performance optic assembly. 30° of adjustment for precise beam control.

DRIVER:

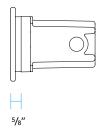
Integral cUL listed Class 2 LED driver, either non-dimmable ND or dimmable. Dimming: 0-10V and Phase Cut (TRIAC/ELV-120VAC only) options available.

ELECTRICAL:

Universal voltage input (120- 277VAC) Suitable for through branch wiring. Four $1\!\!/ 2''$ NPT conduit entry hubs with knockout membrane standard.

IMPORTANT NOTE:

Door cover will sit proud of front face of Rough-in box (typically finished surface) by $\frac{5}{8}$ ". For a flush Door Cover appearance, the Flush Tray (FT) MOUNTING must be used.





PROFESSIONAL

OUTDOOR LIGHTING

www.VistaPro.com · email@vistapro.com · Fax: (888) 670-VISTA (8478) 1625 Surveyor Avenue · Simi Valley, CA 93063 · (805) 527-0987 · (800) 766-VISTA (8478)