TYPE:	MODEL:
PROJECT:	

BAA

вава

.....



Wattage		11 W [WHITE]	8 W [AMBER]
Voltage			120 – 277 VAC
Lumens	474 Delivered Lumens [WHITE] 147 Delivered Lumens [AMBE		
Distribution	Forward Throw with ± 15° of Adjustment		
ССТ	2700K, 3000K, 3500K, 4000K [WHITE] 595nM [AMBER]		
CRI		8	O CRI min. [WHITE]
Dimming	0-10V or Phase Cut (TRIAC/ELV-120VAC only) available		
Driver	Constant current Class 2 Output		
Dimensions		9" W	x 4″H x 4%″D



EXAMPLE: 1503-GB-B-27-MV-PCT-CP-ER-1503-1

## **ORDERING INFORMATION**

MODEL	DOOR COVER	FINISH	COLOR TEMP	VOLTAGE	DIMMING	HOUSING	MOUNTING	ACCESSORIES
1503	GB	В		MV		СР		

MODEL	DOOR COVER	FINISH	COLOR TEMP	VOLTAGE	
1503	GB Glass Border	B Black	<b>27</b> 2700°K	MV Multi Volt	
			<b>30</b> 3000°K		
			<b>35</b> 3500°K		
			<b>40</b> 4000°K		
			<b>AMB</b> 595 nm		
DIMMING	HOUSING	MOUNTING	ACCESSORIES	ORDERING NOTES	
ND Non Dimming	CP Composite	FT Flush Tray *	ER-1503-1 (1 Extension Ring)	* Flush tray optional.	
<b>010</b> 0-10V			ER-1503-2 (2 Extension Rings)	No code required for standard mounting.	
PCT Phase Cut			ER-1503-3 (3 Extension Rings)		
(TRIAC/ELV-120VAC only)			DF1 Diffuser Film		





## SPECIFICATIONS

### HOUSING:

Injection-molded fiber-reinforced polymer Rough-in box with threaded brass inserts. UV stable.

### DOOR COVER / LENS:

Tempered, shock and heat-resistant soda-lime glass.

### FINISH:

Glass Border available in Black.

#### **REFLECTOR:**

Extruded aluminum, satin etched. Adjustable ±15° from preset 0° position.

### MOUNTING:

Rough-in box designed for installation in concrete, brick/block, wood frame construction (non-IC) and insulated walls (IC).

### FASTENERS/INSERTS:

All fasteners are stainless steel.

### LED:

Integrated LED module.

- White: 474 Lumens delivered | 11 Watts
- Amber: 147 Lumens delivered | 8 Watts

### COLOR TEMPERATURE:

• White: 2700K, 3000K, 3500K or 4000K CCT • Amber: 595 nM

## COLOR RENDERING:

80 CRI minimum [WHITE]

### **BUG RATING:**

B0-U2-G1

## CERTIFICATIONS | STANDARDS | COMPLIANCE:

- UL Certified for wet locations (USA & Canada) | (UL 1598)
- Ingress Protection Rating: IP66
- Buy American Act (**BAA**)
- Build America, Buy America Act (BABA)

### **OPTICS/AIMING:**

No-glare optics. Hot-aiming adjustable performance optic assembly. 30° of adjustment for precise beam control.

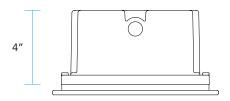
### DRIVER:

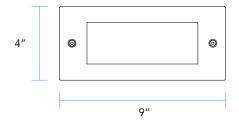
Integral cUL listed Class 2 LED driver, either non-dimmable ND or dimmable. Dimming: 0-10V and Phase Cut (TRIAC/ELV-120VAC only) options available.

#### ELECTRICAL:

Universal voltage input (120- 277VAC) Suitable for through branch wiring. Four  $\frac{1}{2}$ " NPT conduit entry hubs with knockout membrane standard.

# DIMENSIONS

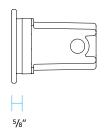




of the fixture shown without further notification.

### IMPORTANT NOTE:

Door cover will sit proud of front face of Rough-in box (typically finished surface) by 5/8". For a flush Door Cover appearance, the Flush Tray (FT) MOUNTING must be used.





PROFESSIONAL

OUTDOOR LIGHTING

www.VistaPro.com · email@vistapro.com · Fax: (888) 670-VISTA (8478) 1625 Surveyor Avenue · Simi Valley, CA 93063 · (805) 527-0987 · (800) 766-VISTA (8478)

Vista Professional Outdoor Lighting reserves the right to modify the design and/or construction