

Report No: L051503003

Date: 5/20/2015

NVLAP LAB CODE 200927-0

Report No: L051503003

Report Prepared For: USTE, dba Vista Professional Outdoor Lighting

1625 Surveyor Ave., Simi Valley CA 93063

Model Number: 3108-X-13-W-MF

**Test:** Electrical and Photometric tests

**Standards Used:** Appropriate part or all test guidelines were used for test performed: *IESNA LM79: 2008* Approved Methods for Electrical and Photometric Measurements of Solid-State Lighting Products *ANSI NEMA ANSLG C78.377: 2008* Specification of the Chromaticity of Solid State Lighting Products *ANSI C82.77:2002:* Harmonic Emission Limits-Related Quality Requirements for Lighting Equipment

Description of Sample: Client submitted the sample. Catalog number is 3108-X-15-W-MF. Received in working

and undamaged condition. No modifications were necessary.

**Testing Condition:** Fixture is tested with no special conditions.

Sample Arrival Date: 5/15/15

**Date of Tests:** 5/19/15 - 5/20/15

Seasoning of Sample: No seasoning was performed in accordance with IESNA LM-79.

#### **Equipment List**

Equipment List					
Equipment Used	Model No	Stock No	Calibration Due Date		
Chroma Programmable AC Source	61604	PS-AC02	<del></del>		
Yokogawa Digital Power Meter	WT210	MT-EL06-S1	11/10/15		
Xitron Power Analysis System	2503AH	MT-EL01	10/20/15		
BK Precision DC Power Supply	1747	PSDC-04	01/08/16		
Fluke Digital Thermometer	52k/J	MT-TP02-GC	01/05/16		
LLI Type C Goniophotometer System	RMG-C-MKII	CD-LL04-GC	<del></del>		
LLI 2M Sphere	2MR97	CD-SN03-S2			
LLI Spectroradiometer	SPR-3000	MT-SC01-S2	Before Use		

<sup>\*</sup>All Results in accordance to IESNA LM-79-2008: Approved Method for the Electrical and Photometric Testing of Solid-State Lighting.



8165 E Kaiser Blvd. Anaheim, CA 92808

p. 714.282.2270 f. 714.676.5558 Report No: L051503003 Date: 5/20/2015

NVLAP LAB CODE 200927-0

Test Summary	
Manufacturer:	USTE, dba Vista Professional Outdoor I
Model Number:	3108-X-13-W-MF
Driver Model Number:	N/A
Total Lumens:	711.34
Input Voltage (VAC/60Hz):	12.00
Input Current (Amp):	1.06
Input Power (W):	9.70
Input Power Factor:	0.76
Current ATHD @ 120V(%):	69%
Current ATHD @ 277V(%):	N/A
Efficacy:	73
Color Rendering Index (CRI):	83
Correlated Color Temperature (K):	3037
Chromaticity Coordinate x:	0.4341
Chromaticity Coordinate y:	0.4025
Ambient Temperature (°C):	25.0
Stabilization Time (Hours):	0:45
Total Operating Time (Hours):	1:45
Off State Power(W):	0.00

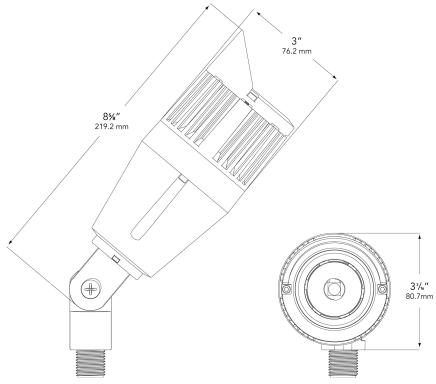


FIG. 1 LUMINAIRE

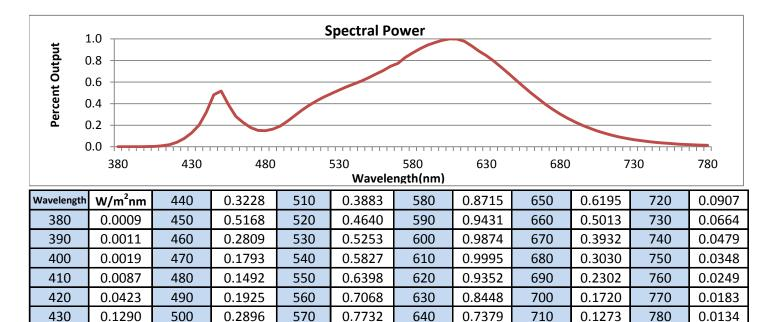
<sup>\*</sup>All Results in accordance to IESNA LM-79-2008: Approved Method for the Electrical and Photometric Testing of Solid-State Lighting.



8165 E Kaiser Blvd. Anaheim, CA 92808 p. 714.282.2270 f. 714.676.5558 Report No: L051503003 Date: 5/20/2015



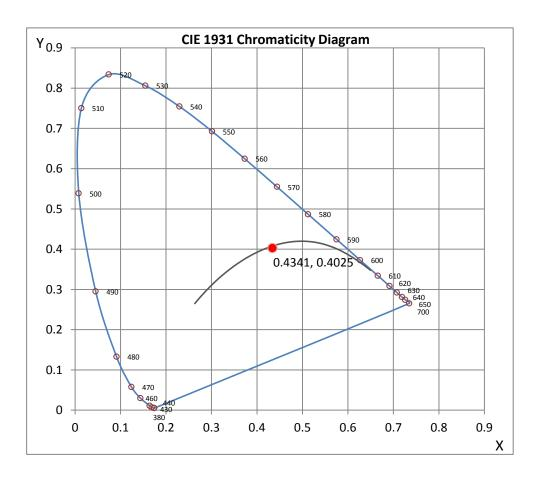
NVLAP LAB CODE 200927-0



#### **CRI & CCT**

х	0.4341
у	0.4025
u'	0.2494
٧'	0.5203
CRI	83.10
ССТ	3037
Duv	-0.00024
R Values	

5	0.000=		
R Values			
R1	81.91		
R2	89.24		
R3	95.27		
R4	82.56		
R5	81.30		
R6	85.94		
R7	85.27		
R8	63.62		
R9	15.11		
R10	74.61		
R11	81.61		
R12	68.72		
R13	83.36		
R14	96.93		



<sup>\*</sup>All Results in accordance to IESNA LM-79-2008: Approved Method for the Electrical and Photometric Testing of Solid-State Lighting.



Report No: L051503003

Date: 5/20/2015

NVLAP LAB CODE 200927-0

#### **Test Methods**

#### **Photometric Measurements - Goniophotometer**

A Custom Light Laboratory Type C Rotating Mirror Goniophotometer was used to measure candelas(intensity) at each angle of distribution as defined by IESNA for the appropriate fixture type.

Ambient temperature is set to 25°C and is measured from the center of the fixture, within 1ft from the outside of the fixture. Temperature is maintained at 25°C throughout the testing process and the sample is stabilized for at least 30mins and longer as necessary for the sample to achieve stabilization.

Electrical measurements are measured using the listed equipment.

## **Spectral Measurements - Integrating Sphere**

A Sensing Spectroradiometer SPR-3000, in conjunction with Light Laboratory 2 meter integrating sphere was used to measure chromaticity coordinates, correlated color temperature(CCT) and the color rendering index(CRI) for each sample.

Ambient temperature is set to 25°C and is measured from the center of the fixture, within 1ft from the outside of the fixture. Temperature is maintained at 25°C throughout the testing process and the sample is stabilized for at least 30mins and longer as necessary for the sample to achieve stabilization.

Electrical measurements are measured using the listed equipment.

#### Disclaimers:

This report must not be used by the customer to claim product certification, approval or endorsement by NVLAP, NIST or any agency of Federal Government.

Report Prepared by : Keyur Patel

Test Report Released by:

Test Report Reviewed by:

Jeff Ahn

**Engineering Manager** 

Steve Kang

**Quality Assurance** 

<sup>\*</sup>Attached are photometric data reports. Total number of pages: 8



8165 E. Kaiser Blvd. Anaheim, CA 92808

p. 714.282.2270 f. 714.676.5558

# **Photometric Test Report**

**IES FLOOD REPORT** 

PHOTOMETRIC FILENAME: L051503003.IES

## **DESCRIPTIVE INFORMATION (From Photometric File)**

IESNA:LM-63-2002

[TEST] L051503003

[TESTLAB] LIGHT LABORATORY, INC.

[ISSUEDATE] 5/20/2015

[MANUFAC] ÚSTE, DBA VISTA PROFESSIONAL OUTDOOR LIGHTING

[LUMCAT] 3108-X-13-W-MF

[LUMINAIRE] 6"DIA. X 2-3/4"H. LED ACCENT

[MORE] CLEAR LENS

[LAMPPOSITION] 0,0

[LAMPCAT] N/A

[OTHER] INDICATING THE CANDELA VALUES ARE ABSOLUTE AND

[MORE] SHOULD NOT BE FACTORED FOR DIFFERENT LAMP RATINGS.

[INPUT] 12VAC, 9.70W

LTEST PROCEDURE] IESNA:LM-79-08

Note: Candela values converted from Type-C to Type-B

## **CHARACTERISTICS**

NEMA Type 4 H x 4 V
Maximum Candela 1737
Maximum Candela Angle 0H 0V
Horizontal Beam Angle (50%) 29.7
Vertical Beam Angle (50%) 29.7
Horizontal Field Angle (10%) 69.9
Vertical Field Angle (10%) 69.9

Lumens Per Lamp N.A. (absolute)
Total Lamp Lumens N.A. (absolute)

Beam Lumens 260 Beam Efficiency N.A. Field Lumens 620 Field Efficiency N.A. Spill Lumens 91 **Luminaire Lumens** 711 **Total Efficiency** N.A. **Total Luminaire Watts** 9.7 **Ballast Factor** 1.00

# **IES FLOOD REPORT**

PHOTOMETRIC FILENAME: L051503003.IES

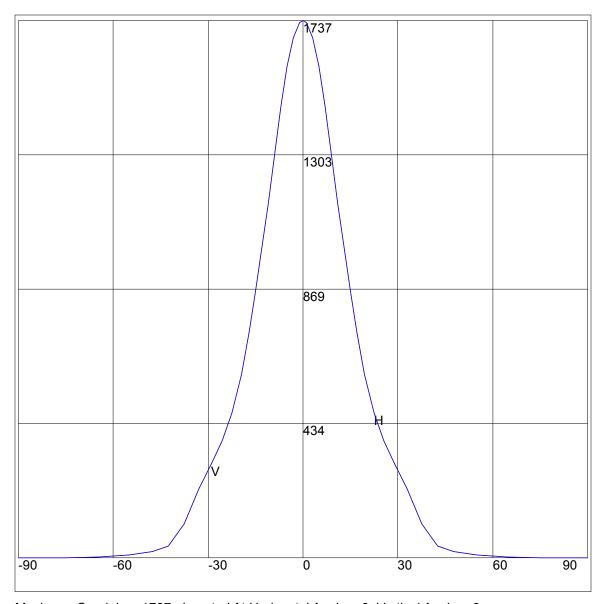
## **AXIAL CANDELA**

DEG.	HOR.	DEG.	VERT.
90 85 75 65 47.5 33 29 25.5 19 7 5 3 1 0 -1 -3 -5 -7 -9 -13 -15 -17 -19.5 -25.5 -25 -37 -3 -47.5 -3 -47.5 -3 -47.5 -3 -47.5 -3 -47.5 -3 -47.5 -4	0 0 0 4 11 22 40 111 222 304 380 468 594 731 858 997 1149 1305 1460 1590 1682 1730 1737 1730 1682 1730 1460 1305 1149 997 858 731 594 468 380 468 304 222 111 40 0 0 0 0	90 85 75 65 57 42.5 37.5 42.5 17 13 11 9 7 5 3 1 0 -1 -1 3 -1 -1 -1 -1 -1 -1 -1 -1 -1 -1 -1 -1 -1	0 0 0 1 1 1 22 40 111 222 304 380 468 594 731 858 997 1149 1305 1460 1590 1460 1305 1149 997 858 731 594 468 380 468 731 468 731 468 731 730 730 730 730 730 730 730 730 730 730

## **ZONAL LUMEN SUMMARY**

Zone	%
0-20	51.6
0-30	76.8
0-40	91.8
0-60	98.7
0-80	100
0-90	100
10-90	83.6
20-40	40.2
20-50	45.7
40-70	7.9
60-80	1.3
70-80	0.3
80-90	0
90-110	0
90-120	0
90-130	0
90-150	0
90-180	0
110-180	0
0-180	100

## **AXIAL CANDELA DISPLAY**



Maximum Candela = 1737 Located At Horizontal Angle = 0, Vertical Angle = 0

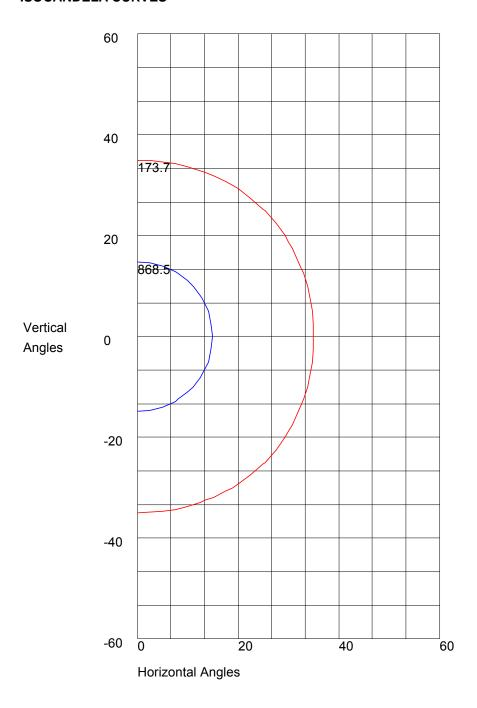
H - Horizontal Axial Candela

V - Vertical Axial Candela

# **IES FLOOD REPORT**

PHOTOMETRIC FILENAME: L051503003.IES

## **ISOCANDELA CURVES**



Maximum Candela = 1737 Located At Horizontal Angle = 0, Vertical Angle = 0 50% Maximum Candela = 868.5 10% Maximum Candela = 173.7