

Report No: L051503008

Date: 5/21/2015

NVLAP LAB CODE 200927-0

Report No: L051503008

Report Prepared For: USTE, dba Vista Professional Outdoor Lighting

1625 Surveyor Ave., Simi Valley CA 93063

Model Number: 3106-X-9.5-W-WF

Test: Electrical and Photometric tests

Standards Used: Appropriate part or all test guidelines were used for test performed: *IESNA LM79: 2008* Approved Methods for Electrical and Photometric Measurements of Solid-State Lighting Products *ANSI NEMA ANSLG C78.377: 2008* Specification of the Chromaticity of Solid State Lighting Products *ANSI C82.77:2002:* Harmonic Emission Limits-Related Quality Requirements for Lighting Equipment

Description of Sample: Client submitted the sample. Catalog number is 3106-X-9.5-W-WF. Received in working

and undamaged condition. No modifications were necessary.

Testing Condition: Fixture is tested with no special conditions.

Sample Arrival Date: 5/15/15

Date of Tests: 5/20/15 - 5/21/15

Seasoning of Sample: No seasoning was performed in accordance with IESNA LM-79.

Equipment List

Equipment Used	Model No	Stock No	Calibration Due Date
Chroma Programmable AC Source	61604	PS-AC02	
Yokogawa Digital Power Meter	WT210	MT-EL06-S1	11/10/15
Xitron Power Analysis System	2503AH	MT-EL01	10/20/15
BK Precision DC Power Supply	1747	PSDC-04	01/08/16
Fluke Digital Thermometer	52k/J	MT-TP02-GC	01/05/16
LLI Type C Goniophotometer System	RMG-C-MKII	CD-LL04-GC	
LLI 2M Sphere	2MR97	CD-SN03-S2	
LLI Spectroradiometer	SPR-3000	MT-SC01-S2	Before Use

^{*}All Results in accordance to IESNA LM-79-2008: Approved Method for the Electrical and Photometric Testing of Solid-State Lighting.



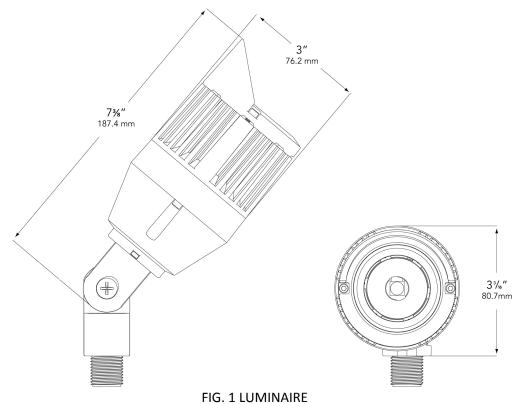
8165 E Kaiser Blvd. Anaheim, CA 92808

p. 714.282.2270 f. 714.676.5558 Date: 5/21/2015

NVLAP LAB CODE 200927-0

Report No: L051503008

Test Summary	
Manufacturer:	USTE, dba Vista Professional Outdoor I
Model Number:	3106-X-9.5-W-WF
Driver Model Number:	N/A
Total Lumens:	542.24
Input Voltage (VAC/60Hz):	12.00
Input Current (Amp):	0.77
Input Power (W):	7.64
Input Power Factor:	0.81
Current ATHD @ 12V(%):	34%
Current ATHD @ 277V(%):	N/A
Efficacy:	71
Color Rendering Index (CRI):	82
Correlated Color Temperature (K):	3043
Chromaticity Coordinate x:	0.4364
Chromaticity Coordinate y:	0.4082
Ambient Temperature (°C):	25.0
Stabilization Time (Hours):	0:35
Total Operating Time (Hours):	1:35
Off State Power(W):	0.00



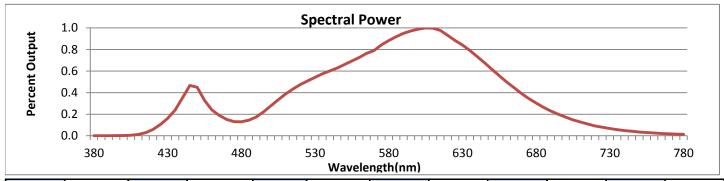
^{*}All Results in accordance to IESNA LM-79-2008: Approved Method for the Electrical and Photometric Testing of Solid-State Lighting.



8165 E Kaiser Blvd. Anaheim, CA 92808 p. 714.282.2270 f. 714.676.5558

Report No: L051503008 Date: 5/21/2015

NVLAP LAB CODE 200927-0

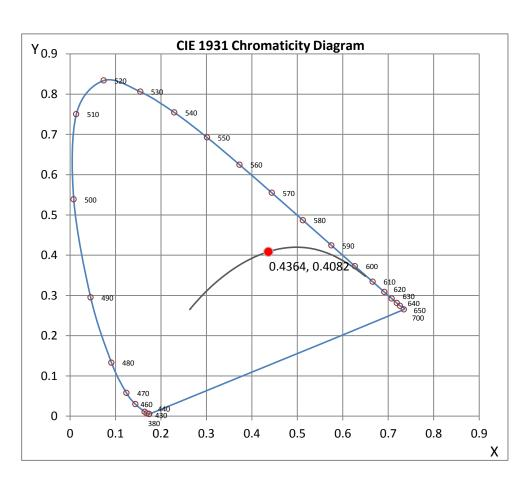


Wavelength	W/m²nm	440	0.3507	510	0.3884	580	0.8836	650	0.6164	720	0.0916
380	0.0008	450	0.4497	520	0.4748	590	0.9502	660	0.4987	730	0.0668
390	0.0010	460	0.2396	530	0.5428	600	0.9888	670	0.3917	740	0.0487
400	0.0024	470	0.1516	540	0.6022	610	0.9979	680	0.3028	750	0.0353
410	0.0124	480	0.1297	550	0.6602	620	0.9313	690	0.2297	760	0.0252
420	0.0585	490	0.1746	560	0.7257	630	0.8414	700	0.1722	770	0.0187
430	0.1626	500	0.2776	570	0.7896	640	0.7344	710	0.1276	780	0.0137

CRI & CCT

х	0.4364
у	0.4082
'n	0.2485
v'	0.5229
CRI	81.60
ССТ	3043
Duv	0.00171

R Values				
R1	80.17			
R2	87.17			
R3	93.51			
R4	81.73			
R5	79.24			
R6	82.98			
R7	85.59			
R8	62.75			
R9	11.04			
R10	69.91			
R11	80.40			
R12	64.63			
R13	81.30			
R14	95.79			



^{*}All Results in accordance to IESNA LM-79-2008: Approved Method for the Electrical and Photometric Testing of Solid-State Lighting.



Report No: L051503008

Date: 5/21/2015

NVLAP LAB CODE 200927-0

Test Methods

Photometric Measurements - Goniophotometer

A Custom Light Laboratory Type C Rotating Mirror Goniophotometer was used to measure candelas(intensity) at each angle of distribution as defined by IESNA for the appropriate fixture type.

Ambient temperature is set to 25°C and is measured from the center of the fixture, within 1ft from the outside of the fixture. Temperature is maintained at 25°C throughout the testing process and the sample is stabilized for at least 30mins and longer as necessary for the sample to achieve stabilization.

Electrical measurements are measured using the listed equipment.

Spectral Measurements - Integrating Sphere

A Sensing Spectroradiometer SPR-3000, in conjunction with Light Laboratory 2 meter integrating sphere was used to measure chromaticity coordinates, correlated color temperature(CCT) and the color rendering index(CRI) for each sample.

Ambient temperature is set to 25°C and is measured from the center of the fixture, within 1ft from the outside of the fixture. Temperature is maintained at 25°C throughout the testing process and the sample is stabilized for at least 30mins and longer as necessary for the sample to achieve stabilization.

Electrical measurements are measured using the listed equipment.

Disclaimers:

This report must not be used by the customer to claim product certification, approval or endorsement by NVLAP, NIST or any agency of Federal Government.

Report Prepared by : Keyur Patel

Test Report Released by:

Test Report Reviewed by:

Jeff Ahn

Engineering Manager

Steve Kang

Quality Assurance

^{*}Attached are photometric data reports. Total number of pages: 8



8165 E. Kaiser Blvd. Anaheim, CA 92808

p. 714.282.2270 f. 714.676.5558

Photometric Test Report

IES FLOOD REPORT

PHOTOMETRIC FILENAME: L051503008.IES

DESCRIPTIVE INFORMATION (From Photometric File)

IESNA:LM-63-2002

[TEST] L051503008

[TESTLAB] LIGHT LABORATORY, INC.

[ISSUEDATE] 5/21/2015

[MANUFAC] ÚSTE, DBA VISTA PROFESSIONAL OUTDOOR LIGHTING

[LUMCAT] 3106-X-9.5-W-WF

[LUMINAIRE] 6"DIA. X 2-3/4"H. LED ACCENT

[MORE] CLEAR LENS

[LAMPPOSITION] 0,0

[LAMPCAT] N/A

[OTHER] INDICATING THE CANDELA VALUES ARE ABSOLUTE AND

[MORE] SHOULD NOT BE FACTORED FOR DIFFERENT LAMP RATINGS.

[_INPUT] 12VAC, 7.64W

LTEST PROCEDURE] IESNA:LM-79-08

Note: Candela values converted from Type-C to Type-B

CHARACTERISTICS

NEMA Type	5 H x 5 V
Maximum Candela	864.11
Maximum Candela Angle	0H 0V
Horizontal Beam Angle (50%)	43.7
Vertical Beam Angle (50%)	43.7
Horizontal Field Angle (10%)	75.9
Vertical Field Angle (10%)	75.9

Lumens Per Lamp N.A. (absolute)
Total Lamp Lumens N.A. (absolute)

Beam Lumens 297 Beam Efficiency N.A. Field Lumens 496 Field Efficiency N.A. Spill Lumens 46 542 **Luminaire Lumens Total Efficiency** N.A. **Total Luminaire Watts** 7.64 **Ballast Factor** 1.00

IES FLOOD REPORT

PHOTOMETRIC FILENAME: L051503008.IES

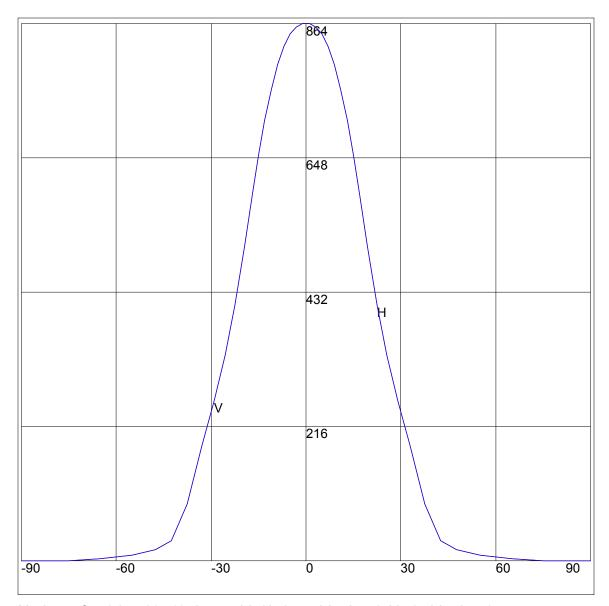
AXIAL CANDELA

DEG.	HOR.	DEG.	VERT.
90 85 75 65 55 47.5 33 29 25.5 17 13 11 9 7 5 3 1 0 -1 -3 -5 -7 -9 -13 -15 -7 -9 -15 -7 -9 -15 -7 -7 -7 -7 -7 -7 -7 -7 -7 -7 -7 -7 -7	0 0 .4 3.84 9.91 17.91 32.57 91.9 184.65 257.73 330.68 411.5 505.56 587.03 650.44 708.07 757.88 797.95 827.35 846.92 858.69 863.91 864.11 863.91 864.92 827.35 797.95 757.88 708.07 650.44 587.03 505.56 411.5 330.68 257.73 184.65 91.9 32.57 17.91 9.91 3.84 .4 0 0	90 85 75 65 55 47.5 33 29 25.5 17 13 11 9 7 5 3 1 0 -1 3 -7 -7 -9 -11 3 -15 -7 -7 -7 -7 -7 -7 -7 -7 -7 -7 -7 -7 -7	0 0 .4 3.84 9.91 17.91 32.57 91.9 184.65 257.73 330.68 411.5 505.56 587.03 650.44 708.07 757.88 797.95 827.35 846.92 858.69 863.91 864.11 863.91 864.92 87.95 757.88 797.95 797.9

ZONAL LUMEN SUMMARY

Zone	%
0-20 0-30 0-40 0-60 0-80 0-90 10-90 20-40 20-50 40-70 60-80 70-80 80-90 90-110 90-120 90-130 90-150 90-180 110-180	45.7 74.4 90.9 98.4 100 100 88.1 45.1 51 8.7 1.6 0.4 0 0 0
0-180	100

AXIAL CANDELA DISPLAY



Maximum Candela = 864.11 Located At Horizontal Angle = 0, Vertical Angle = 0

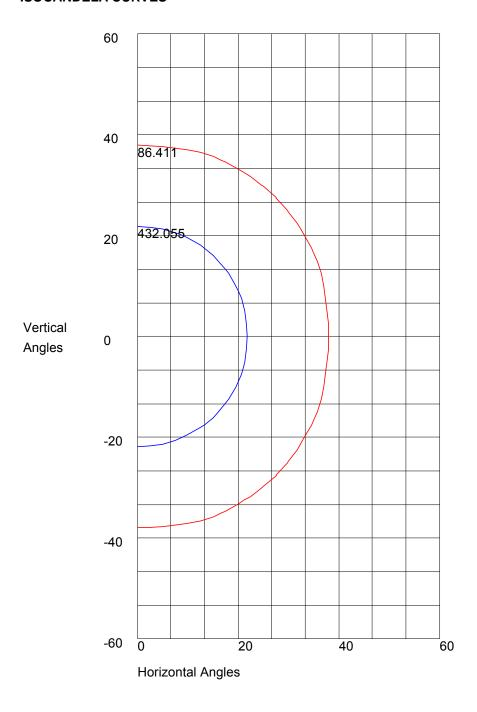
H - Horizontal Axial Candela

V - Vertical Axial Candela

IES FLOOD REPORT

PHOTOMETRIC FILENAME: L051503008.IES

ISOCANDELA CURVES



Maximum Candela = 864.11 Located At Horizontal Angle = 0, Vertical Angle = 0 50% Maximum Candela = 432.055 10% Maximum Candela = 86.411