
LIGHT LABORATORY INC. 8165 E Kaiser Blvd. Anaheim, CA 92808 p. 714.282.2270 f. 714.676.5558



Report No: L051503010

Report Prepared For:USTE, dba Vista Professional Outdoor Lighting1625 Surveyor Ave., Simi Valley CA 93063

Model Number: 3105-X-4.5-W-SP

Test: Electrical and Photometric tests

Standards Used:Appropriate part or all test guidelines were used for test performed:IESNA LM79: 2008Approved Methods for Electrical and Photometric Measurements of Solid-State Lighting ProductsANSI NEMA ANSLG C78.377: 2008Specification of the Chromaticity of Solid State Lighting ProductsANSI C82.77:2002:Harmonic Emission Limits-Related Quality Requirements for Lighting Equipment

Description of Sample: Client submitted the sample. Catalog number is 3105-X-4.5-W-SP. Received in working and undamaged condition. No modifications were necessary.

Testing Condition: Fixture is tested with no special conditions.

Sample Arrival Date:	5/15/15		
Date of Tests:	5/20/15	-	5/21/15

Seasoning of Sample: No seasoning was performed in accordance with IESNA LM-79.

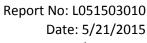
Equipment List

• •			
Equipment Used	Model No	Stock No	Calibration Due Date
Chroma Programmable AC Source	61604	PS-AC02	
Yokogawa Digital Power Meter	WT210	MT-EL06-S1	11/10/15
Xitron Power Analysis System	2503AH	MT-EL01	10/20/15
BK Precision DC Power Supply	1747	PSDC-04	01/08/16
Fluke Digital Thermometer	52k/J	MT-TP02-GC	01/05/16
LLI Type C Goniophotometer System	RMG-C-MKII	CD-LL04-GC	
LLI 2M Sphere	2MR97	CD-SN03-S2	
LLI Spectroradiometer	SPR-3000	MT-SC01-S2	Before Use

*All Results in accordance to IESNA LM-79-2008: Approved Method for the Electrical and Photometric Testing of Solid-State Lighting.



8165 E Kaiser Blvd. Anaheim, CA 92808 p. 714.282.2270 f. 714.676.5558



NVLAP LAB CODE 200927-0

Test Summary	
Manufacturer:	USTE, dba Vista Professional Outdoor I
Model Number:	3105-X-4.5-W-SP
Driver Model Number:	N/A
Total Lumens:	363.76
Input Voltage (VAC/60Hz):	12.00
Input Current (Amp):	0.38
Input Power (W):	4.08
Input Power Factor:	0.89
Current ATHD @ 12V(%):	39%
Current ATHD @ 277V(%):	N/A
Efficacy:	89
Color Rendering Index (CRI):	82
Correlated Color Temperature (K):	3050
Chromaticity Coordinate x:	0.4372
Chromaticity Coordinate y:	0.4109
Ambient Temperature (°C):	25.0
Stabilization Time (Hours):	0:35
Total Operating Time (Hours):	1:35
Off State Power(W):	0.00

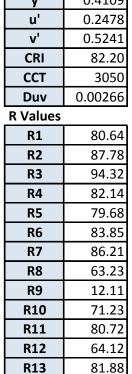


FIG. 1 LUMINAIRE

*All Results in accordance to IESNA LM-79-2008: Approved Method for the Electrical and Photometric Testing of Solid-State Lighting.

*All Results in accordance to IESNA LM-79-2008: Approved Method for the Electrical and Photometric Testing of Solid-State Lighting.

Х



R14

96.26

Y_{0.9} **CIE 1931 Chromaticity Diagram** 0.8 530 540 510 0 0.7 550 0 \$60 0.6 570 500 0.5 580 0 590 0.4 0.4372, 0.4109 600 610 620 630 640 700 0 0.3 490 0.2 480 0.1 470 **Q** 460 0 380 0.2 0 0.1 0.3 0.4 0.5 0.6 0.7 0.8 0.9

p. 714.	282.227	70	
f. 714.6	576.555	8	
	1.0 -	Spectral Pov	wer
ort			
nt b	0.8 -		
to	0.6 -		
Percent Outpu	0.4 -		
6	0.2 -		

0.0											
	380	430	480		530	580	630	680	7	30	780
Wavelength(nm)											
Wavelength	W/m²nm	440	0.2828	510	0.3939	580	0.8826	650	0.6168	720	0.0877
380	0.0009	450	0.4682	520	0.4794	590	0.9482	660	0.4957	730	0.0642
390	0.0011	460	0.2653	530	0.5461	600	0.9885	670	0.3866	740	0.0463
400	0.0018	470	0.1729	540	0.6052	610	0.9994	680	0.2967	750	0.0333
410	0.0082	480	0.1421	550	0.6622	620	0.9352	690	0.2248	760	0.0239
420	0.0398	490	0.1830	560	0.7261	630	0.8474	700	0.1672	770	0.0176
430	0.1201	500	0.2840	570	0.7885	640	0.7388	710	0.1235	780	0.0127

110	0.0002
420	0.0398
430	0.1201
CRI & CCT	•
х	0.4372
у	0.4109
u'	0.2478
v'	0.5241
CRI	82.20

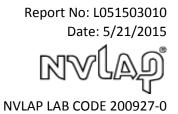


GHT

Report No: L051503010 Date: 5/21/2015







Test Methods

Photometric Measurements - Goniophotometer

A Custom Light Laboratory Type C Rotating Mirror Goniophotometer was used to measure candelas(intensity) at each angle of distribution as defined by IESNA for the appropriate fixture type.

Ambient temperature is set to 25°C and is measured from the center of the fixture, within 1ft from the outside of the fixture. Temperature is maintained at 25°C throughout the testing process and the sample is stabilized for at least 30mins and longer as necessary for the sample to achieve stabilization.

Electrical measurements are measured using the listed equipment.

Spectral Measurements - Integrating Sphere

A Sensing Spectroradiometer SPR-3000, in conjunction with Light Laboratory 2 meter integrating sphere was used to measure chromaticity coordinates, correlated color temperature(CCT) and the color rendering index(CRI) for each sample.

Ambient temperature is set to 25°C and is measured from the center of the fixture, within 1ft from the outside of the fixture. Temperature is maintained at 25°C throughout the testing process and the sample is stabilized for at least 30mins and longer as necessary for the sample to achieve stabilization.

Electrical measurements are measured using the listed equipment.

Disclaimers:

This report must not be used by the customer to claim product certification, approval or endorsement by NVLAP, NIST or any agency of Federal Government.

Report Prepared by :

Keyur Patel

Test Report Released by:

UM

*Attached are photometric data reports. Total number of pages: 8

Jeff Ahn Engineering Manager

Test Report Reviewed by:

Steve Kang Quality Assurance

*All Results in accordance to IESNA LM-79-2008: Approved Method for the Electrical and Photometric Testing of Solid-State Lighting.

LIGHT LABORATORY INC. 8165 E. Kaiser Blvd. Anaheim, CA 92808 p. 714.282.2270 f. 714.676.5558

Photometric Test Report

IES FLOOD REPORT PHOTOMETRIC FILENAME : L051503010.IES

DESCRIPTIVE INFORMATION (From Photometric File)

IESNA:LM-63-2002 [TEST] L051503010 [TESTLAB] LIGHT LABORATORY, INC. [ISSUEDATE] 5/21/2015 [MANUFAC] USTE, DBA VISTA PROFESSIONAL OUTDOOR LIGHTING [LUMCAT] 3105-X-4.5-W-SP [LUMINAIRE] 6"DIA. X 2-3/4"H. LED ACCENT [MORE] CLEAR LENS [LAMPPOSITION] 0,0 [LAMPCAT] N/A [OTHER] INDICATING THE CANDELA VALUES ARE ABSOLUTE AND [MORE] SHOULD NOT BE FACTORED FOR DIFFERENT LAMP RATINGS. [_INPUT] 12VAC, 4.08W [_TEST PROCEDURE] IESNA:LM-79-08

Note: Candela values converted from Type-C to Type-B

CHARACTERISTICS

Total Lamp LumensN.A.Beam Lumens97Beam EfficiencyN.A.Field Lumens213Field EfficiencyN.A.Spill Lumens151Luminaire Lumens364Total EfficiencyN.A.Total Luminaire Watts4.08	(absolute) (absolute)
Ballast Factor 1.00	

IES FLOOD REPORT PHOTOMETRIC FILENAME : L051503010.IES

AXIAL CANDELA

DEG.	HOR.	DEG.	VERT.
$\begin{array}{c} 90\\ 85\\ 75\\ 65\\ 55\\ 42.5\\ 37.5\\ 329\\ 25.5\\ 17\\ 13\\ 19\\ 7\\ 5\\ 3\\ 1\\ 0\\ -1\\ -3\\ -5\\ -7\\ 9\\ 11\\ -13\\ -5\\ -7\\ 9\\ -11\\ 3\\ -15\\ -25.5\\ -29\\ -33\\ -55\\ -55\\ -55\\ -55\\ -85\\ -90 \end{array}$	$ \begin{array}{c} 0 \\ 0 \\ 0 \\ 2 \\ 4 \\ 4 \\ 70 \\ 116 \\ 123 \\ 132 \\ 147 \\ 178 \\ 229 \\ 303 \\ 431 \\ 654 \\ 983 \\ 1396 \\ 1844 \\ 2207 \\ 2395 \\ 2409 \\ 2395 \\ 2207 \\ 1844 \\ 1396 \\ 983 \\ 654 \\ 431 \\ 303 \\ 229 \\ 178 \\ 147 \\ 132 \\ 123 \\ 116 \\ 70 \\ 4 \\ 4 \\ 2 \\ 0 \\ 1 \\ $	$\begin{array}{c} 90\\ 85\\ 75\\ 65\\ 55\\ 42.5\\ 37.5\\ 329\\ 25.5\\ 22.5\\ 19.5\\ 13\\ 10\\ -1\\ -3\\ -5\\ -7\\ 9\\ -113\\ -15\\ -17\\ -19.5\\ -25.5\\ -29\\ -33\\ -47.5\\ -55\\ -55\\ -65\\ -75\\ -85\\ -90 \end{array}$	$egin{array}{c} 0\\ 0\\ 0\\ 2\\ 4\\ 4\\ 70\\ 116\\ 123\\ 132\\ 147\\ 178\\ 229\\ 303\\ 431\\ 654\\ 983\\ 1396\\ 1844\\ 2207\\ 2395\\ 2409\\ 2395\\ 2207\\ 1844\\ 1396\\ 983\\ 654\\ 431\\ 303\\ 229\\ 178\\ 147\\ 132\\ 123\\ 116\\ 70\\ 4\\ 4\\ 2\\ 0\\ 0\\ 0\\ 0\\ 0\\ 0\\ 0\\ 0\\ 0\\ 0\\ 0\\ 0\\ 0\\$

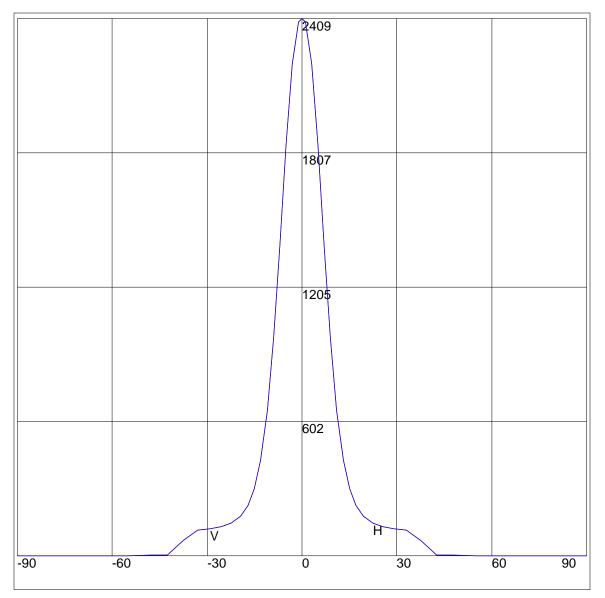
ZONAL LUMEN SUMMARY

Zone	%
0-20 0-30 0-40 0-60 0-80 0-90 10-90 20-40 20-40 20-50 40-70 60-80 70-80 80-90 90-110	64 80.5 95.2 99.7 100 100 65.9 31.2 35.2 4.8 0.3 0 0 0
90-120	0
90-130 90-150	0 0
90-130 90-180	0
110-180	0
0-180	100

Photometric Toolbox Professional Edition - Copyright 2002-2011 by Lighting Analysts, Inc. Calculations based on published IES Methods and recommendations, values rounded for display purposes. Results derived from content of manufacturers photometric file.

IES FLOOD REPORT PHOTOMETRIC FILENAME : L051503010.IES

AXIAL CANDELA DISPLAY



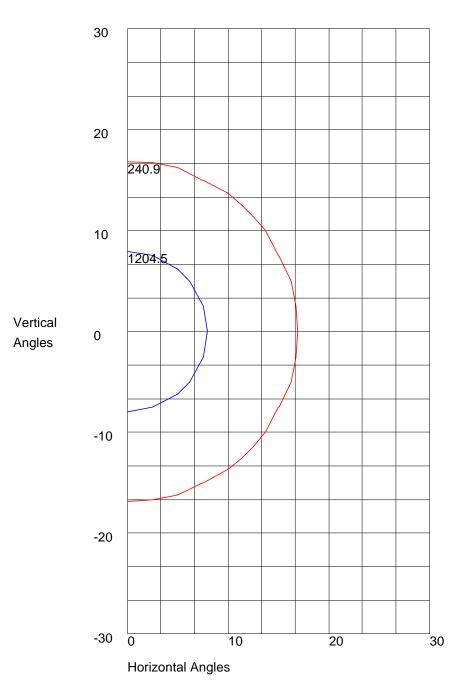
Maximum Candela = 2409 Located At Horizontal Angle = 0, Vertical Angle = 0

H - Horizontal Axial Candela

V - Vertical Axial Candela

IES FLOOD REPORT PHOTOMETRIC FILENAME : L051503010.IES

ISOCANDELA CURVES



Maximum Candela = 2409 Located At Horizontal Angle = 0, Vertical Angle = 0 50% Maximum Candela = 1204.5 10% Maximum Candela = 240.9

Photometric Toolbox Professional Edition - Copyright 2002-2011 by Lighting Analysts, Inc. Calculations based on published IES Methods and recommendations, values rounded for display purposes. Results derived from content of manufacturers photometric file.